

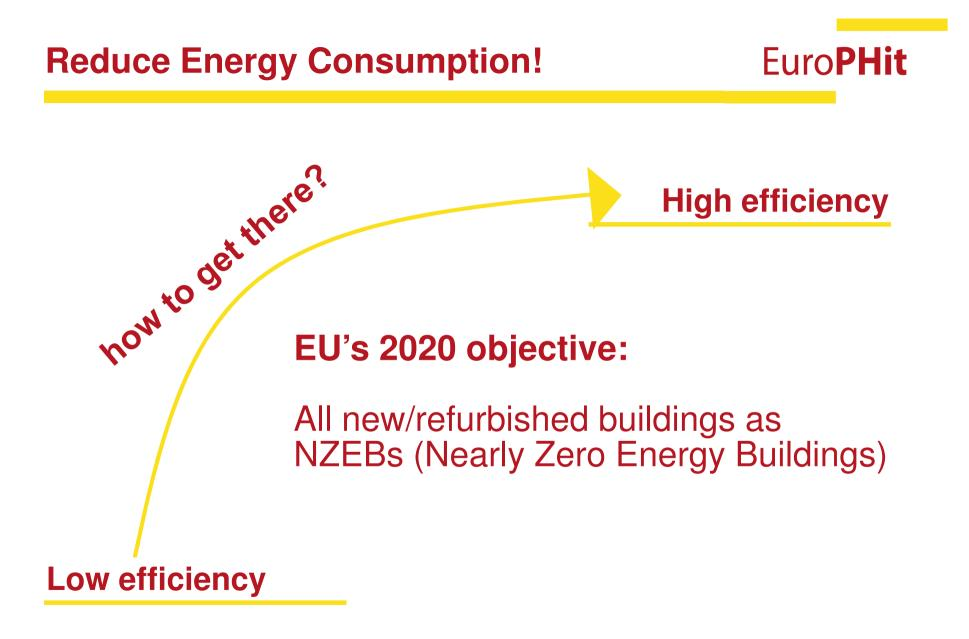
Trans-European EnerPHit Case Studies Lead the Way

Tomás O'Leary and Mariana Moreira

MosArt and Passive House Academy

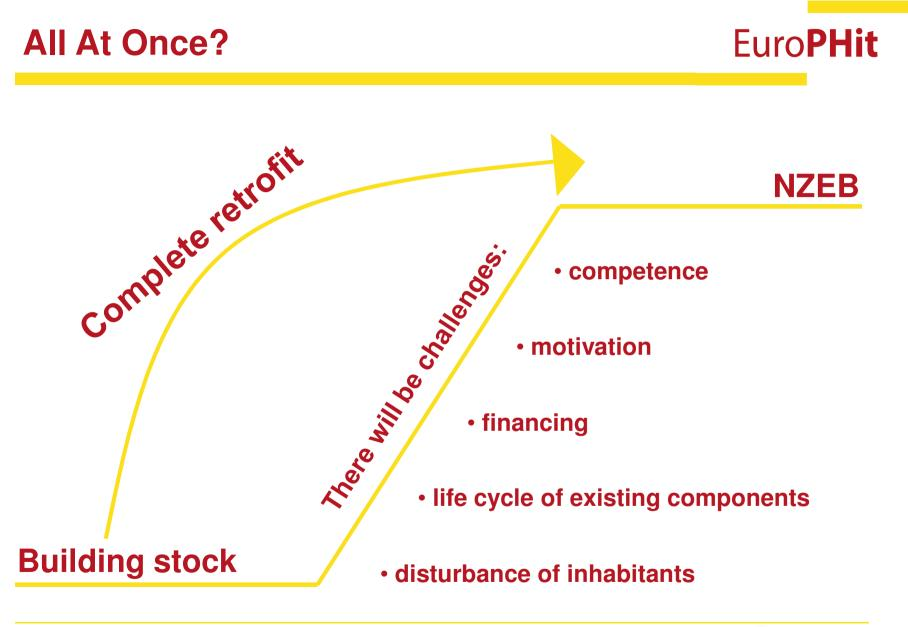
C Passive House Institut









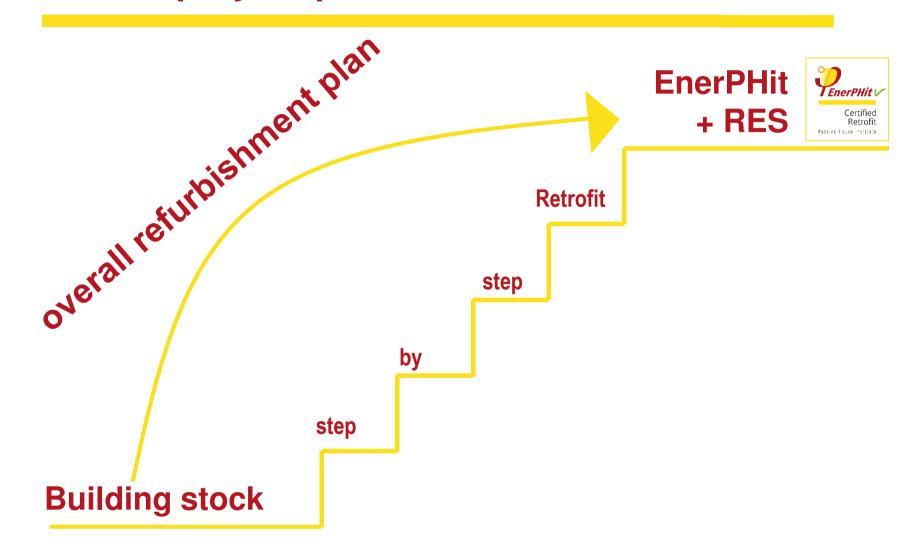
















We Have Been Warned!



Diana Ürge-Vorsatz

Lead Author, IPCC, Central European University

- Shallow retrofits need to be avoided
- *"Wait out"* for deep, systemic retrofit
- Need to revisit support schemes around shallow retrofits!



Way too thin!



Co-funded by the Intelligent Energy Europe Programme of the European Union





- How far should I go?
- What should I do first?
- Does it make **financial** sense?
- Where can I get expert **know-how**?
- Is there step by step guidance?
- Latest innovative **products**?

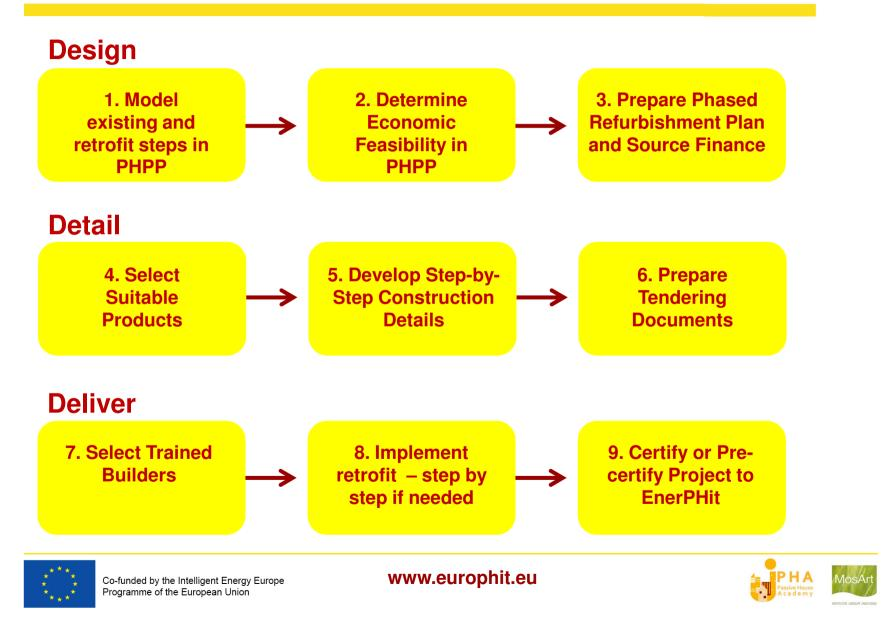
EuroPHit aims to provide the answers!

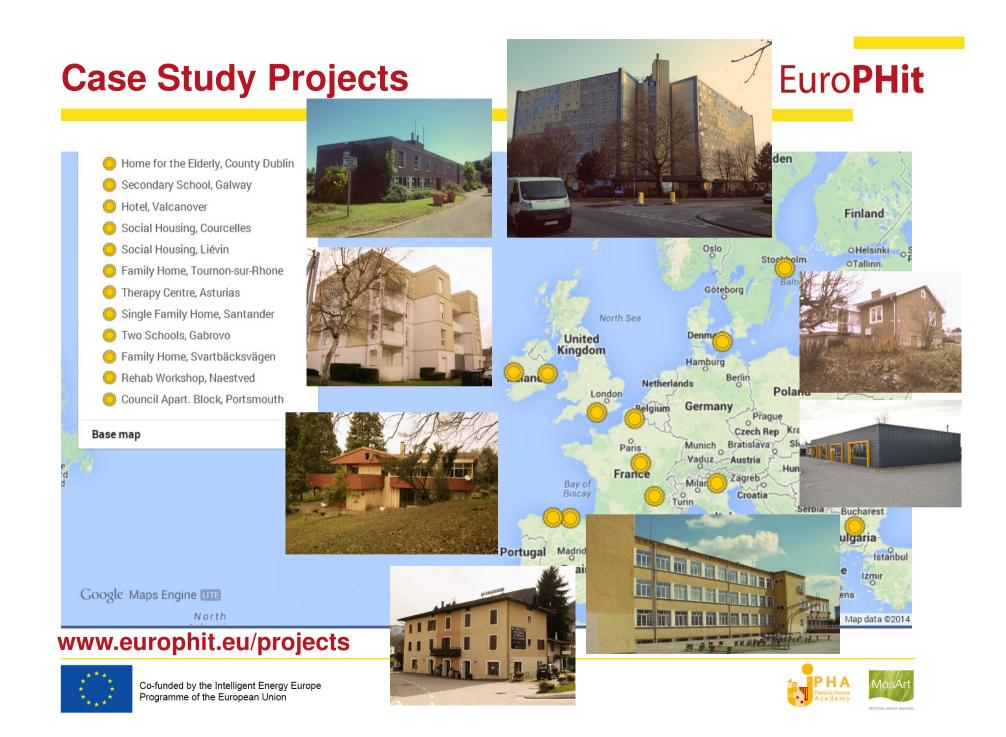




The 9-Step EnerPHit Journey







Case Study Overview



Total floor area = $25,000 \text{ m}^2$

Committed budget = €18.5 m

Residential

- 3 single family homes •
- 4 multi-unit social housing

Non-Domestic

- 3 schools
- 1 hotel & restaurant
- 2 therapy and rehab •









1.Model Retrofit in PHPP Version 9

Euro**PHit**



Co-funded by the Intelligent Energy Europe Programme of the European Union



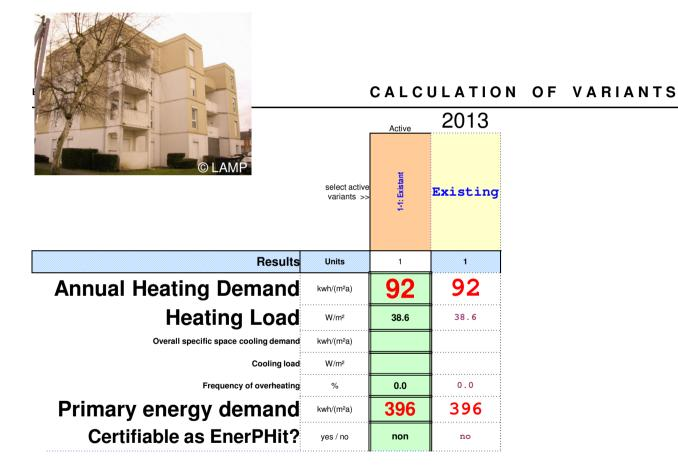
Test all kinds of combinations to see what works for your project

Seriously Cool Tool





Compare Individual Retrofit Measures





EuroPHit

LAMP

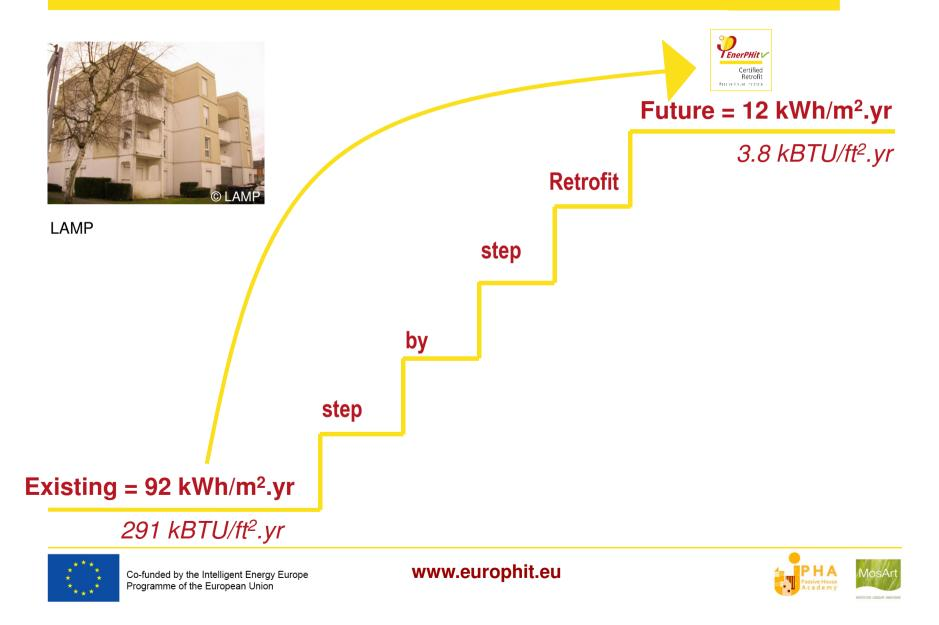


Co-funded by the Intelligent Energy Europe Programme of the European Union



Step by Step towards EnerPHit





Heating Demand & Heat Load Reduction EuroPHit





Co-funded by the Intelligent Energy Europe Programme of the European Union



2. Determine Economic Feasibility



Option A:

Cost to Save 1 kWh

of Energy

Option B:

Cost to <u>Buy</u> 1 kWh

of Energy

If A < B, A is a 'No Brainer' Typically people still chose B ('No-Brain')

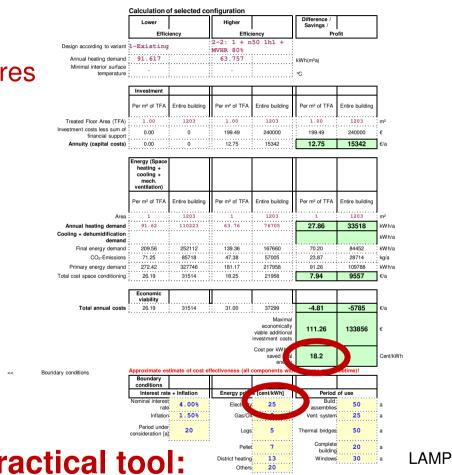




Calculating Cost to Save 1 kWh of Energy EuroPHit

Calculation Factors:

- Retrofit cost for individual measures
- Annual maintenance cost
- Subsidies and supports (if any)
- Product life
- Energy saved
- Interest rate, inflation rate
- Duration of borrowing
- Energy Price



Revolutionary and Highly practical tool: Enables real-time comparison of cost efficiency





Determine Economic Feasibility





Option A:

Cost to Save 1 kWh

of Energy

= €0.18

Option B: Cost to <u>Buy</u> 1 kWh of Energy **= €0.25**

Choose Option A, it's a 'No Brainer'



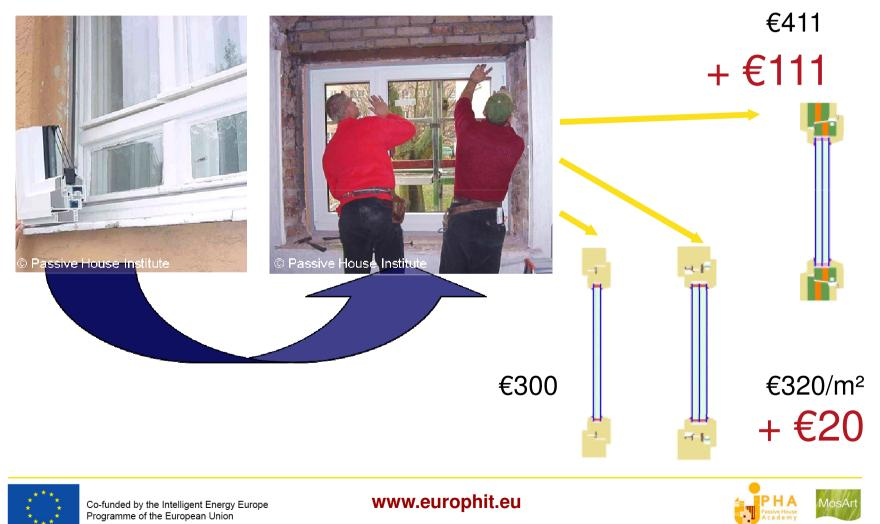
Co-funded by the Intelligent Energy Europe Programme of the European Union



If you do it...



Initial investment in PH windows may be a bit higher




...do it right.



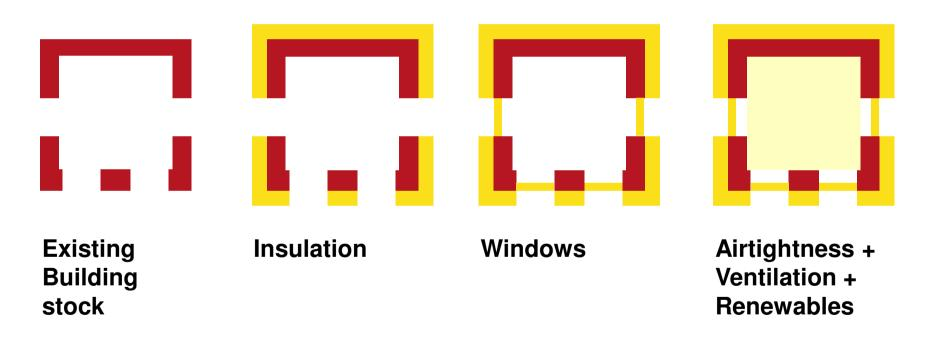
...but they saves twice the money !

€ 211 savings 101 kWh/a





Option 1: Components step-by-step











Option 2: Facades / Parts step-by-step





Existing Building stock North side

South side+ Windows+ Rest+ Airthightness+ Ventilation+ Renewables



Co-funded by the Intelligent Energy Europe Programme of the European Union



What to tackle first...



Windows?

Airtightness and ventilation?

External insulation?



Beijing



Co-funded by the Intelligent Energy Europe Programme of the European Union



Scale of Refurbishment Plans



Part or whole facade?

Part or whole building?

Part or whole block?



New York City



Co-funded by the Intelligent Energy Europe Programme of the European Union



Step by step façade insulation









Co-funded by the Intelligent Energy Europe Programme of the European Union



Replacing windows only?





Then put them in the right place!

(awaiting future external insulation)



Co-funded by the Intelligent Energy Europe Programme of the European Union



Keeping occupants in situ?





France:

- Start with issues that improve comfort (windows)
- Use existing ducts for MVHR
- Scaffolding avoided in 1st phase



UK:

- 20% of building unoccupied
- Phased approach preferred by residents
- Temp. partitioning of living rooms



Bulgaria:


- Tried to schedule works in school holidays
- 1st step involves external roof refurb
- Health and safety a high concern





Occupier liaison: show flat, UK







Co-funded by the Intelligent Energy Europe Programme of the European Union



Financial workshops – options available EuroPHit



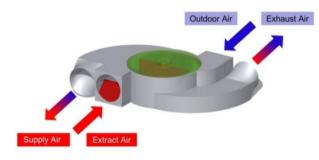


Co-funded by the Intelligent Energy Europe Programme of the European Union




4. Select New Products for Old Buildings EuroPHit

Façade Integrated MVHR with flow rates > 100m³/h (*60 CFM*) Decorative easymount ducting High performance windows for historical retrofits







Example, © Vent4reno

Example, © Helios

Example, © SmartWin





Co-funded by the Intelligent Energy Europe Programme of the European Union



Flexible framing for uneven walls



Flexibel sanieren mit **U*psi** Neuer Justier-Dämmständer für nicht lot-/ Lignotrend





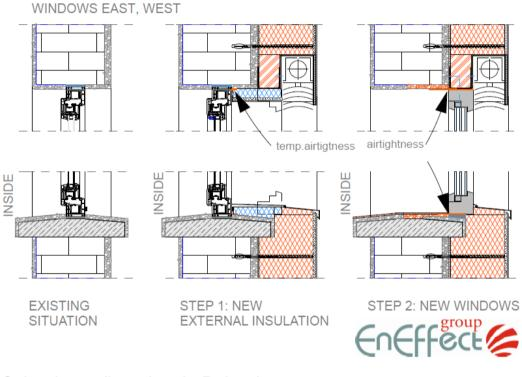
Co-funded by the Intelligent Energy Europe Programme of the European Union



5. Step by Step Construction Details

Euro**PHit**





School retrofit project in Bulgaria

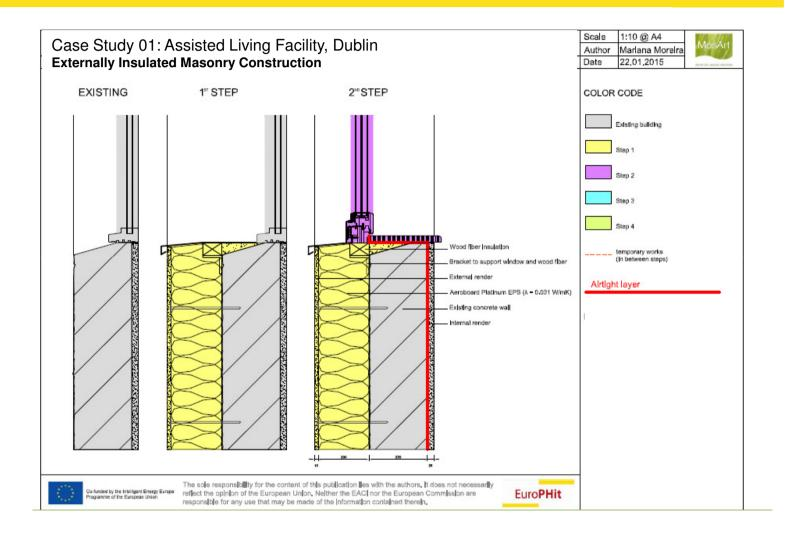


Co-funded by the Intelligent Energy Europe Programme of the European Union



Database of step by step details

Euro**PHit**



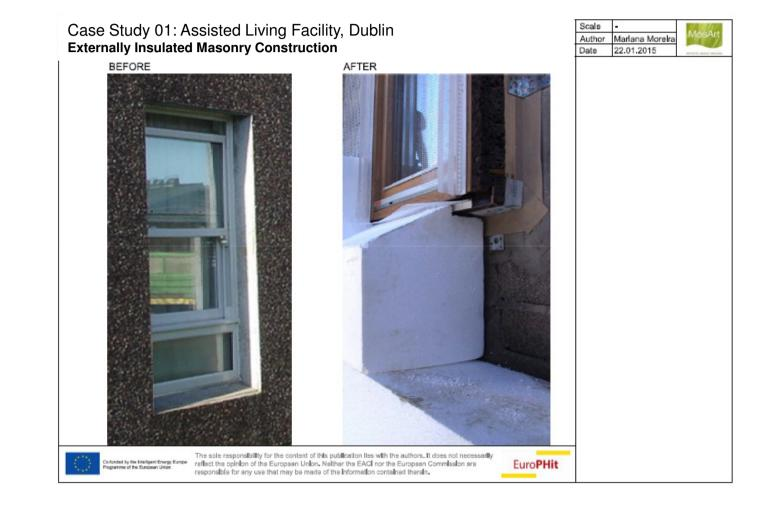


Co-funded by the Intelligent Energy Europe Programme of the European Union



Step by step visual guide

Euro**PHit**





Co-funded by the Intelligent Energy Europe Programme of the European Union



Analysis of thermal performance





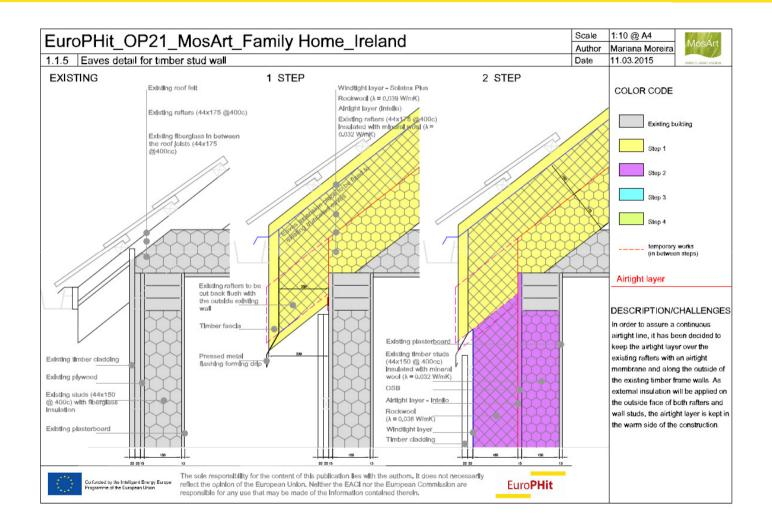


Co-funded by the Intelligent Energy Europe Programme of the European Union



Insulate eaves detail in 2 phases



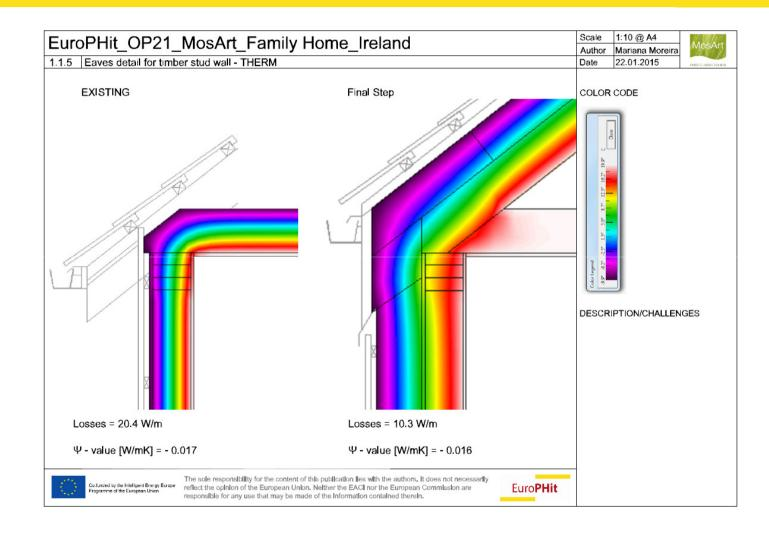




Co-funded by the Intelligent Energy Europe Programme of the European Union












6. Prepare Tendering Documents





Avoid Costly Unforseen Extras

Co-funded by the Intelligent Energy Europe Programme of the European Union



Tender Clauses Specific to Passive House EuroPHit

- Define Passive House certification criteria
- Attendance at project briefing and training
- Adherence to PHPP models
- Performance specification for materials and products
- ISO Standards for glass, frames, spacer bars and SHGC
- Certification of MVHR?
- MVHR efficiency, filter types, power consumption, duct testing
- MVHR commissioning and air flow balancing
- Blower door test protocols
- Allowance for thermal imaging
- Signed declaration by construction supervisor





Pre-Tendering Training Requirement

Euro**PHit**





Co-funded by the Intelligent Energy Europe Programme of the European Union



7. Select Trained Builders



Three EuroPHit Training Programmes

Project Design Team: Certified Passive House Designer: 7 days, 80 trainees

Project Contractor:

Certified Passive House **Tradesperson**: 3 days, 224 trainees

Airtightness, Installation and Measurement:

3 days, 224 trainees





Hands-on Training in Tradesperson Labs EuroPHit



Certified Passive House Tradesperson Training Lab in Dublin



Co-funded by the Intelligent Energy Europe Programme of the European Union



Overlap of envelope and mechanicals Euro**PHit**



Internal airtightness solutions



www.europhit.eu/events



Co-funded by the Intelligent Energy Europe Programme of the European Union





n to Airtightness tightness Design Detailing 3. Install Demo and Practical 4. Measurement (EN 13829) 5. Software Demo 6. Blower Door Demo and Practical 7. Airtightness in SBS Retrofit Projects 8. Airtightness Site Visit - On-Site Testing 9. Airtightness Site Visit - Analysis and Reporting **O.Airtightness Site Visit - Report Presentation**




Co-funded by the Intelligent Energy Europe Programme of the European Union www.europhit.eu



© Passive House Academy

8. Start On-Site – Reality Bites





Retrofit in theory

Retrofit in practice



Co-funded by the Intelligent Energy Europe Programme of the European Union



Wall to foundation detail, France



© LAMP





Perimeter insulation XPS 120mm x 800mm PSI-Value reduced from 0.50 W/mk to 0.15 W/mK



Co-funded by the Intelligent Energy Europe Programme of the European Union



"remove vegetation before applying tape"

© Passive House Academy





Co-funded by the Intelligent Energy Europe Programme of the European Union www.europhit.eu



EuroPHit

The Project Architect's Perspective





Sarah Clifford - Executive Architect, Architecture and Cultural Department, Dun Laoghaire Rathdown Co Co

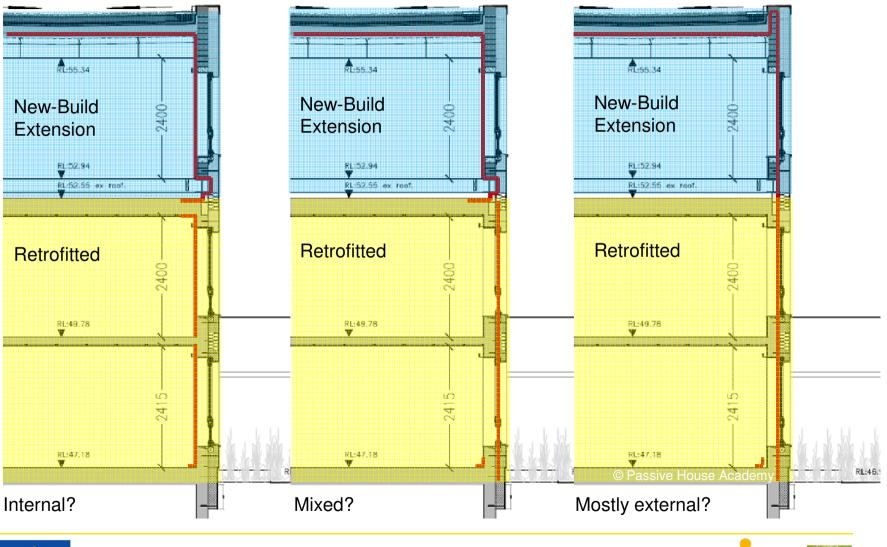


Co-funded by the Intelligent Energy Europe Programme of the European Union



Thinking on-site - airtight line - options







Co-funded by the Intelligent Energy Europe Programme of the European Union



The Contractor's Perspective





Pat O'Connor – Manley Construction, Main Contractor

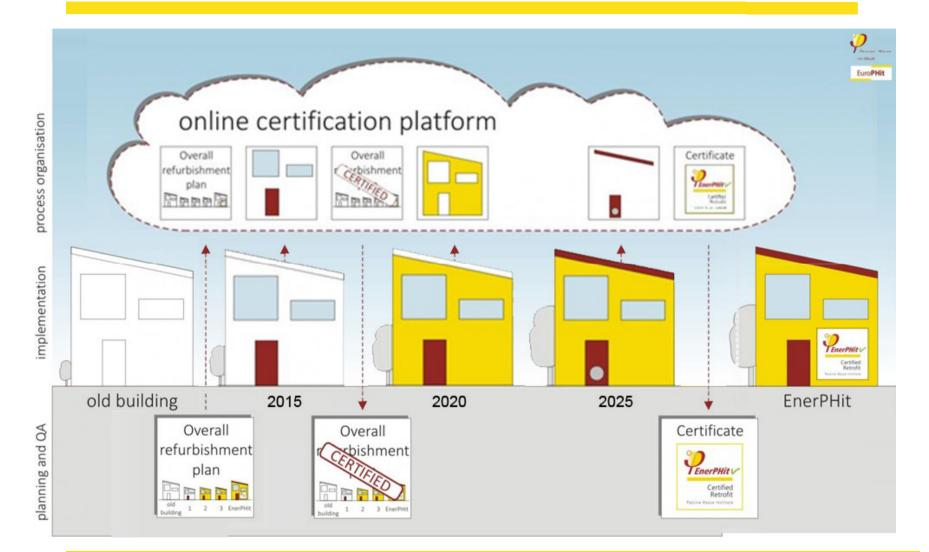


Co-funded by the Intelligent Energy Europe Programme of the European Union



9. Certification: criteria and scheme

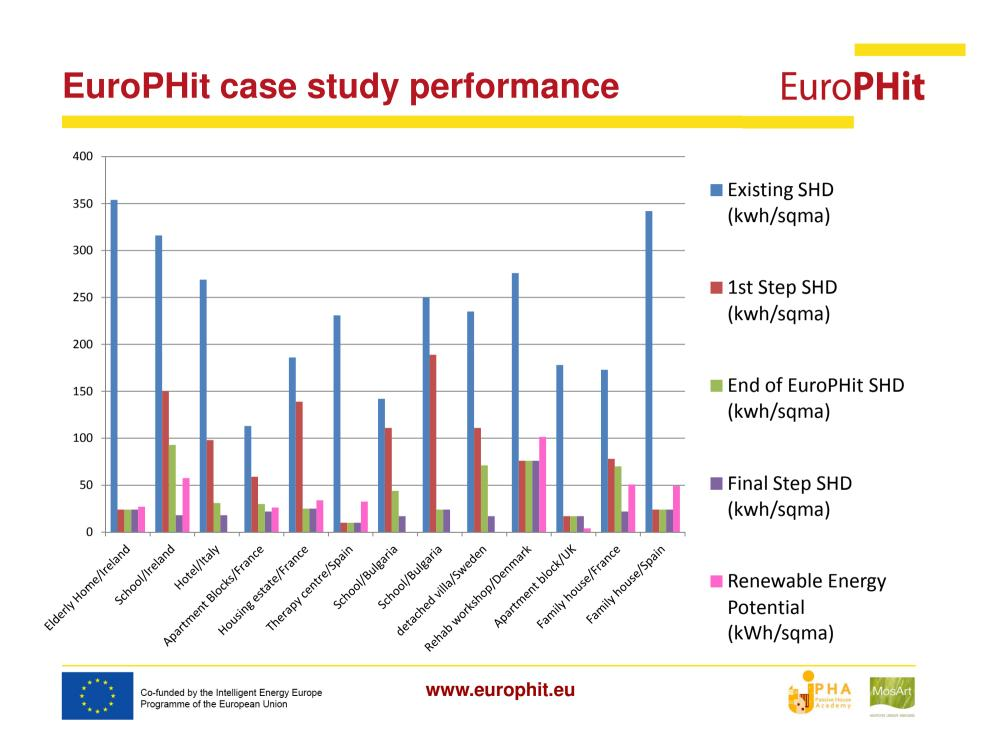






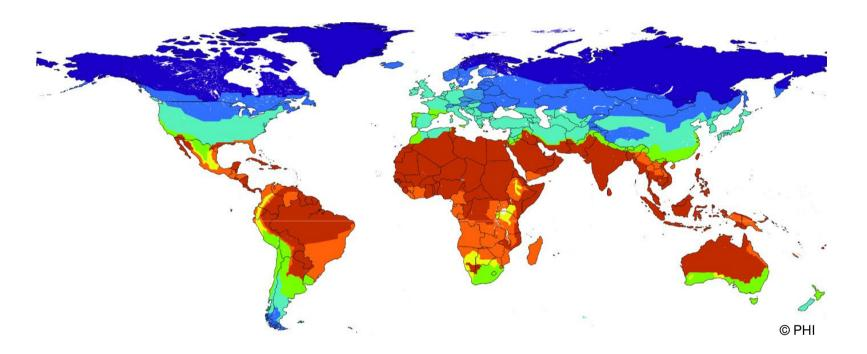
Co-funded by the Intelligent Energy Europe Programme of the European Union





Observer projects welcome





From 'EuroPHit' to 'Planet-PHit'

Contact: info@passivehouse-international.org



Co-funded by the Intelligent Energy Europe Programme of the European Union





Join the EuroPHit network





Booth 5.6 D Lower Level

Sign-up and get the NEW "Passive House Savings Box"



Co-funded by the Intelligent Energy Europe Programme of the European Union



Learn More - 1st International PHA & PHI Summer Camp: June 1st to 13th, Ireland



6th Century Monastic Settlement

Full Certified Passive House Designer Course and Exam

New EnerPHit course content

PHPP training (preview Version 9)

Visit new-build, EnerPHit and tradesperson lab

Hiking, yoga, BBQs and hooley in my Passive House!

See passivehouseacademy.com



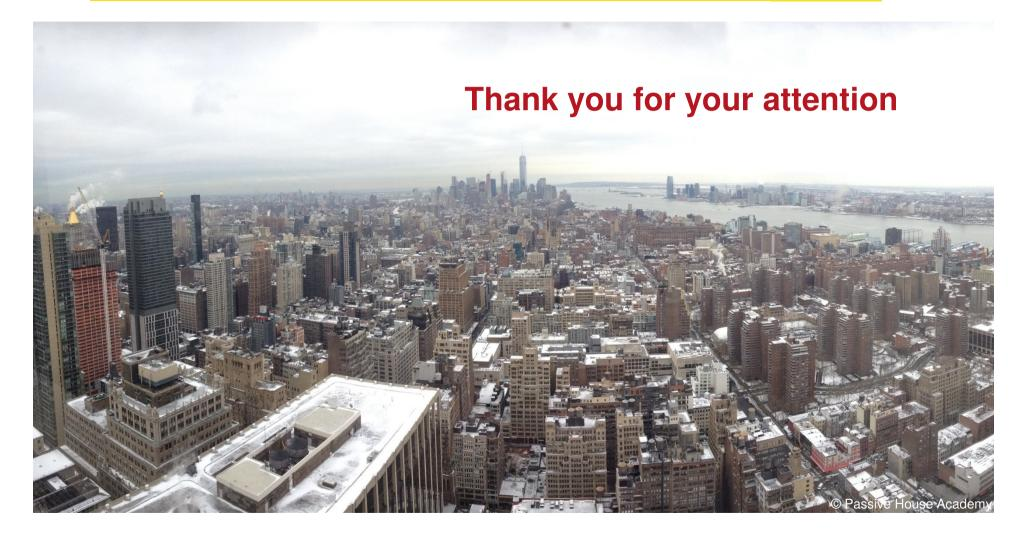
Co-funded by the Intelligent Energy Europe Programme of the European Union www.europhit.eu



EuroPHit

If you do it, do it RIGHT!







Co-funded by the Intelligent Energy Europe Programme of the European Union



Euro**PHit**

Thank you for your attention

www.europhit.eu

The sole responsibility for the content of this presentation lies with the authors. It does not necessarily reflect the opinion of the European Union. Neither the EACI nor the European Commission are responsible for any use that may be made of the information contained therein.

Partners:

